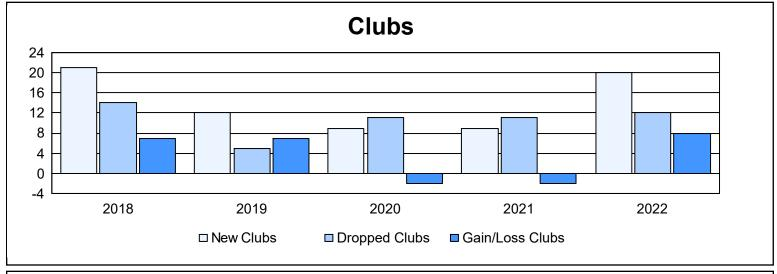
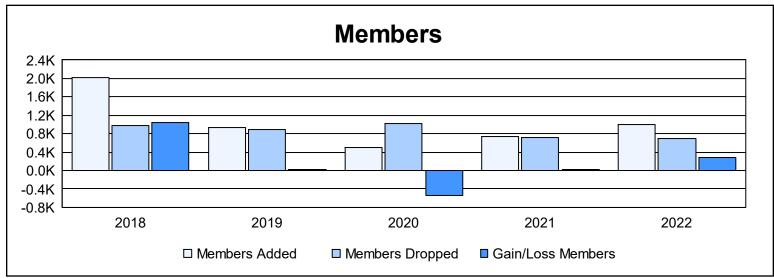
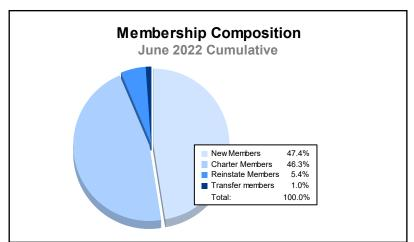
District 322 E

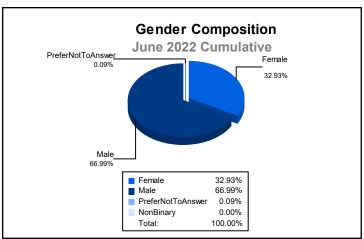
As of June 2022 Cumulative

Year	Clubs	Dropped Clubs	Gain/ Loss Clubs	New Members	Charter Members	Reinstate Members	Transfer Members	Total Member Added	Total Members Dropped	Gain/ Loss Members
2017-2018	21	14	7	1,224	682	91	15	2,012	975	1,037
2018-2019	12	5	7	459	376	83	5	923	891	32
2019-2020	9	11	-2	189	243	56	5	493	1,028	-535
2020-2021	9	11	-2	453	246	21	19	739	708	31
2021-2022	20	12	8	468	457	53	10	988	699	289
Average	14	11	4	559	401	61	11	1,031	860	171









MBR0065 Page 2 of 2 10/11/2022 7:46:53AM